Loyalty amongst casino players- a quantitative and qualitative investigation

Dr Catherine Prentice Swinburne University, Australia

Customer Loyalty

- Customer loyalty is multidimensional (Dick & Basu, 1994)
- Attitudinal and behavioural loyalty
- Attitudinal loyalty: commitment, trust, behavioural intentions
- Behavioural loyalty: repeat purchase, customer retention

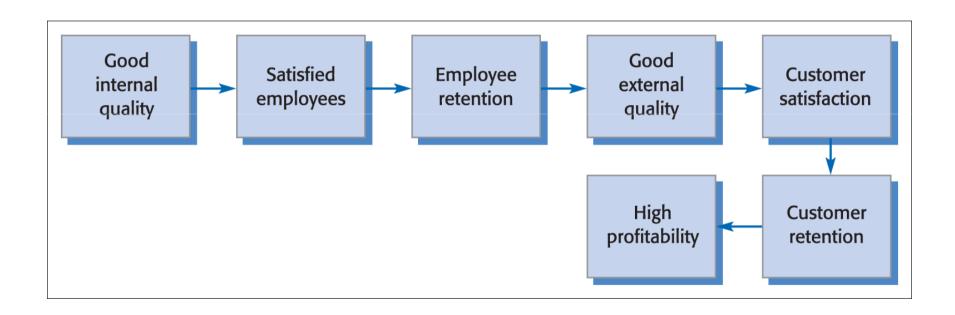
Casino player loyalty

- Behavioural loyalty represented by casino player retention and patronage is not indicative of genuine loyalty
- Attitudinal loyalty indicates positive or favourable behavioural intentions such as likeliness of spreading positive word of mouth, being a referral, intention to return.
- Inclusion of both dimensions capture customer loyalty

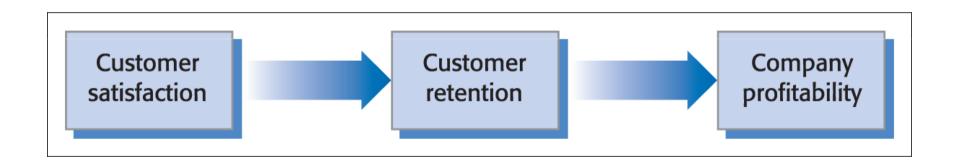
Antecedents of customer loyalty

- Customer satisfaction?
- Service quality?
- What about casino player satisfaction?

Service profit chain



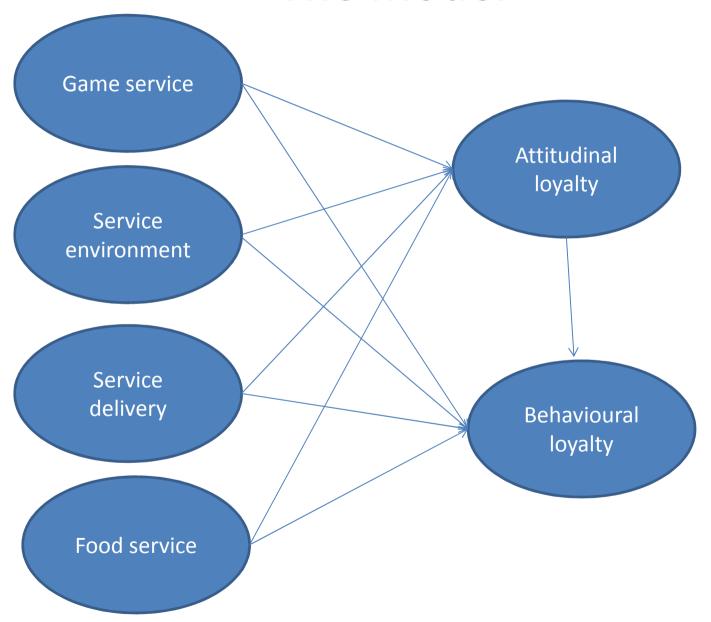
Customer satisfaction – loyalty



Service quality and player loyalty

- Service quality is an assessment of a firm's overall service excellence, assessed on the basis of the gap between customer expectation and perception
- A global construct, more stable in predicting customer loyalty
- Customer perception is adequate to measure service quality

The model



Method

- Sample: casino players from different segments
- Instruments:
- CASERV service quality
- Attitudinal loyalty behavioural intentions
- Attitudinal loyalty average annual visit, average betting, length of stay
- Quantitative questionnaire survey
- Qualitative focus group interview

Results

Table 1
Correlation coefficients, means and standard deviations of the CASERV scale and Ottstones !Dehattipura! Ottentions

	Coefficients	Means	SD	1	2	3	4
1. Game service	.77	3.41	0.61				
2. Service environment	.78	3.67	0.67	.32*			
3. Service delivery	.91	3.29	0.57	.45**	.44**		
4. Food service	.71	3.21	0.66	.40**	.40**	.55**	
5. attitudinal loyalty	.81	3.38	0.72	0.20	.36*	.50**	0.21

Table 2 Multiple Regression Analyses of CASERV dimensions as predictors of player loyalty

Predictor	Coefficients						
	AL	BL	AL	BL	AL	BL	
			IP		DP		
	R ² = .42 (p<.0005)	R ² = .34 (p<.0005)	$R^2 = .38$ (p<.0005)	$R^2 = .32$ (p<.0005)	R ² =.33 (p<.0005)	R ² = .16 (p=.012)	
GS	.11 (1.23)	.09 (1.03)	.06 (0.98)	.08 (1.12)	.13 (1.78)	.07 (1.07)	
SE	.37** (4.01)	.32** (3.92)	.26* (2.12)	.29* (2.41)	.24* (2.13)	.16 (1.89)	
FS	.14 (1.56)	.09 (1.01)	.11 (1.73)	.11 (1.75)	.14 (1.89)	.13 (1.49)	
SD	.43*** (4.94)	.41*** (4.62)	.37** (2.99)	.46*** (5.03)	.19* (1.98)	.16 (1.92)	

Player perceptions of service quality by frequency of visit Note: D=disagree, N=Neutral, A=Agree

CASERV dimensions CASERV ITEMS	CASERV items	LFVS	MFVS	HFVS
	1. The casino has sufficient number of table games available	N	N	N
Game service	2. The casino has sufficient number of slot machines available	N	N	N
	3. The casino provides a variety of games	Α	Α	Α
	4. The casino's ambience is comfortable	D	N	Α
Service environment	5. The casino's physical facilities are clean	D	А	D
	6. The casino's decor and layout are stylish	N	Α	N
	7. Staff give prompt service to customers	D	N	N
Service delivery	8. Staff strive consistently to be courteous with customers	D	А	Α
	9. Staff give customers personal attention	D	Α	N
Food comics	10. The casino offers a variety of food and beverage	А	А	Α
Food service	11. The price of food and beverage is reasonable	D	N	N
	12. The quality of food and beverage is excellent	D	Α	N

Discussion

- Service delivery and service environment explains significant variance in both dimensions of loyalty
- When analysing separately international from domestic players, none of service quality dimensions are significantly related to domestic player's behavioural loyalty
- Results from interviews are consistent with the quantitative results

Implications

- More specific marketing strategies
- Training casino frontline employees
- Domestic and international players react differently towards casino services
- Attitudinal loyalty is different from behavioural loyalty in the casino context.
- Extending the service quality loyalty relationship in the casino context.